

How to enroll in your benefits



Welcome

First time here?
Register to create your user name and password.

User Name *
 [Register](#)

case sensitive


Password *

case sensitive

[Login >](#)

[Forgot your user name or password?](#)


RETURNING USERS: Click on the **Forgot your username or password?** link to reset your login details.

 **22 Days Left**

New Hire Enrollment is Here!
New Hire Enrollment Ends March 18th.

[Start Here >](#)

About You



Your Information


First Name:

Middle Initial:

Last Name:

Social Security Number:

Your Family



Do you have any dependents?

☐ Yes ☐ No

► REGISTER AND LOGIN

1. Visit www.benefitsolver.com and click the **Register** button to get started. The case-sensitive company key is **RASHP**.
2. Create your user name and password, verify your personal information, and answer a few security questions.
3. Log in using your new user name and password.

► EXPLORE YOUR OPTIONS

Explore the site to learn about your benefits. You'll find lots of helpful information in the **Reference Center**.

The calendar at the top of the **Home** page lets you know how many days you have to enroll.

► START YOUR ENROLLMENT

Click the **Start Here** button to review your personal information and add or edit any dependents you wish to cover.

You will need to provide each dependent's legal name, Social Security Number, and birth date to add them to your coverage.*

*You may be required to provide documentation to prove your relationship to each dependent.

How would you like to enroll



Not sure which benefits to elect? MyChoice is a great place to start! Just answer a few questions and see which coverages are recommended for your unique needs.

On average, 86% of employees are confused about healthcare benefits. Does this describe you too?



Yep! That's me
I don't understand benefits



I know where my ID card is

Coverage Recommendations



Based on the information you provided in the MyChoice questionnaire, we can recommend the following coverages to best meet your needs.

My Health

Benefits that help pay the cost of medical care or support other costs due to a medical event.

Why are these plans recommended

Medical

Medical Plan

Covered Members:

Plan Details

Why Recommended

Enrolling In Benefits(1 of 15)

Once we are finished you will have a chance to review your benefits and make any additional changes before you approve your elections.

Enrolling In Medical...

View Other Available Options

2 WAYS TO ENROLL IN COVERAGE

MyChoice Recommendation Engine

Answer a few simple questions to receive a personalized benefits recommendation. Your answers are never shared.

Explore on your own

Use the **Next** and **Back** buttons to review and elect options available to you. Choose or decline coverage for each option, and select which family members you want to cover.

REVIEW AND FINALIZE YOUR ELECTIONS

Make sure your personal information, elections, dependents, and beneficiaries are accurate, then approve your elections.

To finish, click **I Agree**. When your enrollment is complete, you will receive a confirmation number and can print your **Benefit Summary** for your records.

1. About You 2. MyChoice 3. Election Information 4. Review Total Employee Cost \$587.34 Monthly

Please review the following information. After you have verified that all your information is correct, click on the "Approve" button. If you would like to make changes or new selections, simply click on the "Edit" link to the right of the area in which you would like to make the changes.

Review Enrollment

You're almost done! Please review your enrollment below.
You must click the **Approve** button before you will be enrolled in any plans.

- About You
- Dependents
- Beneficiary Information

Your Elections

My Health

Your Employer's Cost
\$375.33 Monthly
This is the total amount your employer will be paying for these benefits to lower your overall cost.

Your Cost

Total Premium	\$365.12 Monthly
Total cost of all plan premiums	
Total Savings Contributions	\$222.22 Monthly
Total amount contributed to savings plans	
Total Cost	\$587.34 Monthly

*Total employee cost represents the total approved cost of benefits included on the summary. Other benefits not displayed are not included.

The information submitted may be subject to further review and/or approval. The deduction amounts are based on rates and calculations stored in the Benefitsolver system at the time of elections. To verify actual elections and/or deduction amounts, please contact your benefits administrator.

Employer remains responsible for any and all loss or damages, and in no event shall Benefitsolver be liable for any amount, including, but not limited to, insurance premiums, stop-loss deductibles, reinsurance fees, health plan or other claims, cancellation or reinstatement fees, or penalties, for a failure to pay a carrier/vendor or for failure to provide appropriate billing information in a timely manner, unless such delay is caused by the negligent acts of Benefitsolver.

Every effort has been made to report information accurately, but the possibility of error exists. In case of any conflict between your benefits election confirmation and an official plan document, the plan document will be the final authority. Please note, some insurance coverage elections only become effective upon approval of your evidence of insurability (EOI) by the carrier.

[Back](#) [Approve](#)

Confirmation

Thank you for enrolling in your new hire benefits. To view your benefit elections at anytime throughout the year you can access your **Benefits Summary** under your name in the upper right hand corner.

If you have any questions, please chat with your personal benefits assistant, Sofia via the **Live Chat** feature in the navigation bar at the top of your browser.

*Total employee cost represents the total approved cost of benefits included on the summary. Other benefits not displayed are not included.

The information submitted may be subject to further review and/or approval. The deduction amounts are based on rates and calculations stored in the Benefitsolver system at the time of elections. To verify actual elections and/or deduction amounts, please contact your benefits administrator.

Employer remains responsible for any and all loss or damages, and in no event shall Benefitsolver be liable for any amount, including, but not limited to, insurance premiums, stop-loss deductibles, reinsurance fees, health plan or other claims, cancellation or reinstatement fees, or penalties, for a failure to pay a carrier/vendor or for failure to provide appropriate billing information in a timely manner, unless such delay is caused by the negligent acts of Benefitsolver.

[I Disagree](#)

Total Employee Cost: \$587.34 Monthly

[I Agree](#)



New Hire Enrollment - Pending Dependent Verification

[Upload Documents](#)

[Benefit Summary](#)

Thank You!

Transaction Complete

Your information has been submitted.
Select Home to return to your benefits home page or Log Out to end this session.

Thank You.

Print Benefits Summary

Confirmation Number

You Completed Your Enrollment!

Now manage your benefits year-round by downloading the MyChoice Mobile App to your mobile device. [Apple](#) | [Android](#)

Once you have downloaded the App, activate your access code below to get access!

MyChoice Mobile App

Quick access to benefit details

Store your ID Cards

[Get Access Code](#)

[Home](#)

[Logout](#)

www.benefitsolver.com
Company Key: RASHP

AFTER YOU ENROLL

Return to the **Home** page to check for any additional tasks needed to complete your enrollment, view or download your **Benefit Summary**,

Visit this site anytime you want to learn more about your benefits or make a change to your coverage (if you experience a qualifying life event).